
### We make your brewing dreams come true





### Contents

Belgium - the country of beer	2
About Castle Malting®	3
Castle Malting® in figures	5
Committed to a healthy environmen <u>t</u>	9
Redefining caramelization. Innovative malt roasting	10
Base malts	
Specialty kilned malts	
Caramel malts	
Roasted malts	
Wheat malts	47
Malts from other grains	57
Malts for whisky and distilling	63
Flakes & adjuncts	
Storage & shelf life	
Optimal packaging and logistics solutions	79
Yeast	
Hops	
Spices	
Sugar	
Beer recipes	
Whisky recipes	
BrewMalt® app	



#### **Belgium - the country of beer**

Probably the closest place to heaven on earth for most beer geeks is Belgium. Unmistakably, Belgium is the country of beer. From golden Pilsners and Brown Ales to strong Trappist beers brewed in monasteries, Belgian beer is worshiped all around the world. Its history stretches back centuries to medieval monks. And today, enthusiasts say the beer diversity in Belgium is unequalled, by far the richest and most complex in the entire world.

Renowned for their sophistication, strength, sourness, and bitterness, Belgian beers are brewed using an astonishing diversity of brewing techniques. Which other country can boast more than 1500 beer brands and more than 700 different taste profiles? Not in vain Belgium's Beer Culture is recognized by UNESCO as part of the Intangible Cultural Heritage of Humanity, officially designating it as something that should be preserved for the future generations.

To satisfy the quality requirements of this enormous variety of beers, Castle Malting<sup>®</sup> has developed an entire spectrum of premium base and specialty malts. The unique properties of Belgian malts are essential for brewing all famous Belgian beer styles, just as the unique brewing processes involved.

Today, Belgian malts offer quality and performance profiles that differ markedly from malts produced anywhere else. They have unique characteristics in terms of flavour, clarity of wort, colour, yield and other parameters.





### About Castle Malting<sup>®</sup>



Established in 1868 in close vicinity to the splendid castle of Beloeil, Castle Malting<sup>®</sup> is the oldest malting company in Belgium and one of the oldest in the world. Castle Malting<sup>®</sup> is renowned for its individuality and its uncompromising standards of malt quality.

Cherishing the centuries-old Belgian malting traditions and introducing bold, innovative policies, Castle Malting® has become a truly unique company able to respond to customers' demands of any kind – from those of a homebrewer to the customized requirements of craft and industrial breweries.

Castle Malting<sup>®</sup> produces more than 100 malt types, the broadest range in the world, which includes standard base and specialty malts, customized base and specialty malts as per the customer's individual specifications, as well as a full range of organic malts for any type of beer or whisky a creative brewer or distiller might possibly think of.

Castle Malting<sup>®</sup> is proud to have won the Gold Medal at Global Brewing Supply Awards 2022. This award confirms our unshakable commitment to continuous innovation, sustainability, and supply chain agility.

More than 3700 brewers in 147 countries have chosen the premium quality malts produced by Castle Malting<sup>®</sup>.

Castle Malting<sup>®</sup>'s geographical position in the middle of the best barley-growing region in the world (with France, the Netherlands, Scotland, and Germany at our doorstep) allows us to select the best and most suitable malting barley for each type of malt.

Castle Malting<sup>®</sup>'s modern business approach makes it possible to deliver high quality malt at very competitive prices. Additionally, being placed in the vicinity of the port of Antwerp, the world's leading harbour for malt export, minimizes transportation costs.

Castle Malting<sup>®</sup>'s team of true professionals and the unique design of our plants enable us to meet all kinds of requirements, from micro and craft up to large industrial breweries. The Gold Medal won at Global Brewing Supply Awards 2022





## 

Gold RMI Brewing Supply Award

## **Castle Malting® in figures**



ക്രീ 118

Years of know-how & tradition

Team members

100+





147

Countries

Types of malt

**Production sites** 

Breweries & distilleries served



**Castle Malting**® guarantees:

- 100% traceability of malt from the barley field up to the malt delivered to your brewery, applying and complying with The European Decree UE178-2002 of the European Council, regarding traceability;
- 100% use of the finest two-row spring malting barley varieties for the production of Château base and specialty barley malts;
- Complete absence of any genetically modified organisms in all our malts, as defined by Regulation (EC) No 1829/2003 of the European Parliament and of the Council, which means that all our malts are GMO FREE guaranteed;
- Strict conformity with the internationally accepted HACCP requirements (Hazard Analysis of Critical Control Points) currently in force;







- Traditional production process of over 9 days a solid warranty of high grain modification and top-quality premium malts!
- Quality analyses of grains, finished malt and beer carried out in our state-of-the-art laboratory and confirmed by the biggest brewing laboratories in the EU:
- Technical sheets for malt delivered to you are available for printing directly on our website www.castlemalting.com (available in 19 languages!);
- Free technical support with valuable counselling from experienced consultants;
- Trainings and seminars for brewers in Belgium, using our pilot microbrewery, and abroad.









Our state-of-the-art Laboratory

### **Committed to a healthy** environment

Adhering to a policy of preserving a healthy planet for future generations, Castle Malting focuses on minimizing its ecological footprint. At the core of Castle Malting's philosophy lies a dedication to sustainable sourcing practices. From the selection of raw materials to the manufacturing process, Castle Malting prioritizes environmentally friendly methods.

#### What distinguishes Castle Malting<sup>®</sup> as an eco-friendly and environmentally conscious maltster?

- The world's widest range of organic malts
- Deliveries of barley by barge to reduce truck usage and consequent environmental pollution
- Operating a cogeneration unit to produce electricity and heat, powering • malt drying processes sustainably
- Implementing heat recovery mechanisms at key stages such as malt kilning, roasting, and caramelizing, optimizing energy usage
- 980 m<sup>2</sup> of roof covered with solar pannels

## Redefining caramelization Innovative malt roasting

Castle Malting® produces an exceptional range of specialty caramel and roasted malts in its state-of-the-art innovative roasting facility in Beloeil, Belgium.

Owing to its unique engineering design, our roasting drums allow us to obtain caramelized and roasted specialty malts with unrivalled taste and aroma that enjoy the following advantages:

- more character and flavour
- higher caramelization rate
- less bitterness and less astringency in darker colorations.





## **Base Malts**

## Château Pilsen<sup>®</sup> 2RS

### Château Pilsen<sup>®</sup> 6RW

**Features:** The lightest coloured Belgian malt. Produced from the finest 2-row spring malting barley varieties. Kilned at up to 80 - 85°C.

**Characteristics:** The lightest in colour, this malt is well-modified and is perfectly suited for single-step infusion or for decoction mashing. Our Château Pilsen 2RS malt carries a strong, sweet malt flavour and contains enough enzymatic power to be used as a base malt. This malt is recommended by brewing experts as the optimal choice of base malt for best results in a craft beer. Its high enzyme content, low protein, high starch content and thin husk make it well suited to high extract yield.

#### **Usage:** All beer types

**Percentage:** Up to 100% of the mix

Also available as organic

The quality parameters change with the crop year. Up-to-date specifications of our malts are available on our website: <u>www.castlemalting.com</u>

PARAMETER	UNIT	MIN	MAX
Moisture	%		4.5
Extract (dry basis)	%	82.0	
Difference fine - coarse	%	1.5	2.5
Wort color	EBC (°L)		3.5 (1.9)
Post coloration	EBC (°L)	4.0	6.0 (2.8)
Total protein	%		11.5
Soluble protein	%	3.5	4.4
Kolbach Index	%	35.0	45.0
Viscosity	сP		1.6
Beta-glucans	mg/L		220
рН		5.6	6.0
Diastatic power	WK	250	
Friability	%	80.0	
Glassiness (whole grains)	%		2.5
PDMS			5.0
Filtration time		normal	
Saccharification time	min		15
Clarity of wort		clear	
Calibration: - above 2.5 mm	%	90.0	
Calibration: - rejected	%		2.0

max 3.5 EBC

max 1.9°L

**Features:** The lightest coloured Belgian malt. Produced from the finest 6-row spring malting barley varieties. Kilned at up to 80 - 85°C.

**Characteristics:** The lightest in colour, this malt is well-modified and is perfectly suited for single-step infusion or for decoction mashing. Compared to Château Pilsen 2RS, Château Pilsen 6RW has a higher diastatic power.

**Usage:** All beer types

**Percentage:** Up to 50% of the mix

Also available as organic 📝

#### 3 - 3.5 EBC 1.7 - 1.9°L

PARAMETER	UNIT	MIN	MAX
oisture	%		4.5
ktract (dry basis)	%	80.0	
ifference fine - coarse	%	1.0	2.2
/ort color	EBC(Lov.)		3.5 (1.8)
ostcoloration	EBC(Lov.)		6.0 (2.7)
otal protein	%		11.5
oluble protein	%	3.8	4.5
olbach Index	%	36.0	45.0
artong 45°	%	35.0	43.0
iscosity	cP		1.59
eta-glucans	mg/L		220
Н		5.6	6.0
iastatic power	WK	300	
iability	%	83.0	
lassiness (whole grains)	%		2.5
OMS			5.0
ltration time		No	rmal
accharification time	Minutes		10
larity of wort		С	lear
alibration: - above 2.5 mm	%	90.0	
alibration: - rejected	%		2.0

## Château Vienna<sup>®</sup> Malt

4 - 7 EBC 2.1 - 3.2°L

## Château Pale Ale<sup>®</sup> Malt

**Features:** Belgian Vienna base malt. Lightly kilned at up to 85-90°C with shorter "cure" duration.

**Characteristics:** Imparts a richer malty flavour than Pilsen malt and adds subtle aromas of caramel and toffee. Château Vienna malt is kilned at slightly higher temperatures than Pilsen Malt. As a result, it gives a deeper golden colour to the beer increasing at the same time its body and fullness. Due to the higher kilning temperature, the enzyme activity of Château Vienna malt is slightly lower than that of Pilsen Malt. Nevertheless, this malt has a sufficient enzymatic activity to be used in combination with specialty malts.

**Usage:** All beer styles, particularly Vienna lager. To enhance colour and aroma of light beers

**Percentage:** Up to 100% of the mix

Also available as organic 🗾

PARAMETER	UNIT	MIN	MAX
Moisture	%		4.5
Extract (dry basis)	%	80.0	
Difference fine - coarse	%	1.5	2.5
Wort colour	EBC (°L)	4.0 (2.1)	7.0 (3.2)
Total protein	%		11.5
Soluble protein	%	3.5	4.3
Kolbach Index	%	37.0	45.0
Viscosity	сP		1.6
рН		5.6	6.0
Diastatic power	WK	25	50
Friability	%	80.0	
Filtration time		Normal	
Glassiness (whole grains)	%		2.5
Saccharification time	min	15	

00% Exclusively **Features:** Belgian light-coloured base malt. Kilned at up to 90-95°C.

**Characteristics:** Usually used as a base malt or in combination with Pilsen 2RS malt to impart a richer malty flavour and additional colour. Being deeper in colour, this malt can add a golden hue to the wort. This malt is kilned longer and is usually better modified, providing a more pronounced flavour than Pilsen 2RS. The enzymatic activity of Château Pale Ale malt is sufficient when used with large proportion of non-enzymatic specialty malts.

**Usage:** Pale ale styles, most traditional English beer styles

Percentage: Up to 100% of the mix

Also available as organic 📝



PARAMETER	UNIT	MIN	MAX
Moisture	%		4.5
Extract (dry basis)	%	80.0	
Difference fine - coarse	%	1.0	2.5
Wort colour	EBC (°L)	7.0 (3.2)	10.0 (4.3)
Total protein	%		11.5
Soluble protein	%	4.0	4.6
Kolbach Index	%	38.0	45.0
Viscosity	сP		1.60
Diastatic power	WK	250	
Friability	%	80.0	
Filtration time		Normal	



## **Specialty Kilned Malts**



## Château Munich Light<sup>®</sup> Malt

Features: A lighter version of our Belgian specialty malt of Munich type. Kilned at up to 95-100°C.

Characteristics: Light golden malt. Provides a slight colour increase towards a nice, golden colour. Adds a pronounced malty flavour to many beer styles without affecting the foam stability. Being more diastatic than our Munich malt, it can also be used in large quantities in combination with Château Pilsen 2RS to improve the body and malty richness of the beer.

**Usage:** Pale ale, amber, brown, strong and dark beers. bocks

Percentage: Up to 80% of the mix

Also available as organic



#### 13 - 17 EBC 5.4 - 6.9°L

PARAMETER	UNIT	MIN	MAX
Moisture	%		4.5
Extract (dry basis)	%	80.0	
Difference fine - coarse	%		2.5
Wort colour	EBC (°L)	13 (5.4)	17 (6.9)
Total protein	%		11.5
Soluble protein	%	3.5	4.9
Kolbach Index	%	37	49.0
Viscosity	сP		1.60
Diastatic power	WK	150	
Friability	%	80.0	
Glassiness (whole grains)	%		2.5
Filtration time		Normal	
Saccharification time	minutes	15	



## Château Munich Malt

## Château Melano S6 - 44 EBC Light Malt 14.1 - 17.1°L

**Features:** Belgian specialty malt of Munich type. Kilned up to 100-105°C.

**Characteristics:** Rich golden malt. Provides a modestly darker hue towards a nice, goldenorange colour. Adds a pronounced grainy malty flavour to many beer styles without affecting the foam stability and body. It is also used in small quantities in combination with Château Pilsen 2RS to produce light colour beers, improving the malty flavour and giving the beer a richer colour. Enhances the taste of character beers.

**Usage:** Pale ale, amber, brown, strong and dark beers, bocks

**Percentage:** Up to 60% of the mix

Also available as organic 📝

PARAMETER	UNIT	MIN	MAX
Moisture	%		4.5
Extract (dry basis)	%	80	
Wort colour	EBC (°L)	21 (8.4)	28 (11.1)
Total protein	%		11.5
Friability	%	80	

21 - 28 EBC

8.4 - 11.1°L

**Features:** A lighter version of Château Melano malt. Special germination process. Kilned in a special way at up to 115-120°C. Château Melano Light malt is dried slowly, allowing the melanoidins to form as part of the kilning process.

**Characteristics:** Very aromatic, with intense malty flavour. Gives fullness and roundness to the beer, improves flavour stability and promotes reddish colour in your beer. Gives beer fuller body.

**Usage:** Amber and dark beers, Scottish ales, amber ales, red ales and Irish ales.

Percentage: Up to 30% of the mix

Also available as organic





PARAMETER	UNIT	MIN	MAX
Moisture	%		4.5
Extract (dry basis)	%	78.0	
Wort colour	EBC (°L)	36 (14.1)	44 (17.1)
рН			6.0



## Château Abbey<sup>®</sup> Malt

#### 41 - 49 EBC 15.9 - 18.9°L

## Château Melano Malt

**Features:** Belgian brown malt. Specially germinated and kilned at up to 110°C.

**Characteristics:** Château Abbey<sup>®</sup> malt is a more toasted version of pale malt. Gives a strong taste of baked bread, nuts and fruit. Château Abbey<sup>®</sup> malt has a bitter flavour which mellows with ageing, and can be quite intensely flavoured. Château Abbey<sup>®</sup> malt is typically used as a small proportion of the grist in the production of beers requiring some substantial depth of colour.

**Usage:** Pale ale beers, Abbey beers, brown porters and special beers, in a diverse range of British beers

**Percentage:** Up to 30% of the mix

Also available as organic

PARAMETER	UNIT	MIN	MAX
Moisture	%		4.5
Extract (dry basis)	%	78.0	
Wort colour	EBC (°L)	41 (15.9)	49 (18.9)
рН			6.0

**Features:** Belgian Melanoidin (Melano) malt. Special germination process. Kilned in a special way at up to 130°C. Château Melano malt is slowly dried as the temperature is raised, allowing the melanoidins to form as part of the kilning process.

**Characteristics:** Very aromatic, with intense malty flavour. Gives fullness and roundness to the beer, improves flavour stability and promotes red colour in your beer. Gives beer a fuller body. This specialty variety has been described as "turbo Munich".

**Usage:** Amber and dark beers, Scottish type and red coloured beers like Scottish ales, amber ales, red ales, and Irish ales

Percentage: Up to 30% of the mix

Also available as organic



#### 75 - 85 EBC 28.7 - 32.4°L

PARAMETER	UNIT	MIN	MAX
Moisture	%		4.5
Extract (dry basis)	%	78.0	
Wort colour	EBC (°L)	75 (28.7)	85 (32.4)
рН			6.0



## Château Arôme Malt

#### 95 - 105 EBC 36.2 - 39.9°L

## Château Crystal<sup>®</sup> Malt

**Features:** Belgian aromatic malt. High germination temperature, kilned at up to 115°C to develop more aroma.

**Characteristics:** Château Arôme malt provides a rich malty aroma and flavour to amber and dark lagers. Compared to other traditional coloured malts, Château Arôme imparts a smoother bitterness.

Usage: Special very aromatic beers

**Percentage:** Up to 20% of the mix

Also available as organic

PARAMETER	UNIT	MIN	MAX
Moisture	%		4.5
Extract (dry basis)	%	78.0	
Wort colour	EBC (°L)	95 (36.2)	105 (39.9)
рН			6.0

**Features:** Distinct Belgian aromatic malt with unique aroma and flavour profile. A particular production process developed by Castle Malting<sup>®</sup>.

**Characteristics:** This caramel-copper coloured malt provides a rich malt flavour and aroma to amber and dark lager beers. Compared to other traditional coloured malts, Château Crystal<sup>®</sup> imparts a smoother bitterness.

**Usage:** Aromatic and coloured beers. Excellent choice for Belgian ales and German bock beers.

**Percentage:** Up to 20% of the mix

Also available as organic





#### 140 - 160 EBC 53.1 - 60.6°L

PARAMETER	UNIT	MIN	MAX
Moisture	%		6.0
Extract (dry basis)	%	74.0	
Wort colour	EBC (°L)	140 (53.1)	160 (60.6)
рН			6.0



## Château Smoked Malt

Phenols 1.6 - 4 ppm

## **Caramel Malts**

Features: An enzymatically active special type of malt that is used in the production of a wide variety of beer styles.

Characteristics: Smoked over beech wood. It develops an intense sweet, smoky flavour in your beer.

Usage: Smoked beers, Rauchbier, Alaskan smoked ales, Scottish ales

**Percentage:** Up to 15% of the mix

Also available as organic 📈

PARAMETER	UNIT	MIN	MAX
Moisture	%		6.0
Extract (dry basis)	%	77.0	
Wort colour	EBC (°L)	4 (2.1)	12 (5.0)
Total protein	%		11.5
Viscosity	сP		1.6
Diastatic power	WK	250	
Friability	%	80.0	
Glassiness (whole grains)	%		2.0
Saccharification time	min		15
Phenols	ppm	1.6	4





## Château Cara Clair<sup>®</sup> Malt

#### max 9 EBC max 3.9°L

## Château Cara Blond<sup>®</sup> Malt

**Features:** The palest Belgian Caramel malt produced according to a special malting process.

**Characteristics:** Château Cara Clair is a type of Belgian Caramel malt. Intensifies the beer's body and smoothness, promotes head formation and retention. Creates soft biscuit notes in the beer aroma.

**Usage:** Pilsner Lager, alcohol-reduced beer, light beer, Bock beer

Percentage: Up to 30% of the mix

Also available as organic

PARAMETER	UNIT	MIN	MAX
Moisture	%		8.5
Extract (dry basis)	%	78.0	
Wort colour	EBC (°L)		9 (3.94)
Total protein	%		11.5
рН			6.0

**Features:** A pale Belgian Caramel malt. High temperature of germination. Taste development at up to 120°C, intense aroma.

**Characteristics:** Château Cara Blond® imparts a mild caramel-sweet aroma adding golden colour to beer. A distinguishing characteristic of all caramel malts is glassiness. This glassy endosperm creates the desirable non-fermentable components that give a true caramel malt the ability to contribute to mouthfeel, head forming and retention, and extended beer stability.

**Usage:** Light lagers, light ales, with little or no alcohol, white beers

Percentage: Up to 30% of the mix

Also available as organic 📝



#### 17 - 24 EBC 6.9 - 9.6°L

PARAMETER	UNIT	MIN	MAX
Moisture	%		8.5
Extract (dry basis)	%	78.0	
Wort colour	EBC (°L)	17 (6.9)	24 (9.6)
рН			6.0



## Château Cara Belgium Malt

#### 30 - 35 EBC 11.8 - 13.7°L

## Château Cara Ruby<sup>®</sup> Malt

**Features:** Typical Belgian Caramel malt. Germination at high temperature, followed by roasting in a drum.

**Characteristics:** This malt gives a golden hue to beers and subtle hints of caramel. It strengthens the typical flavors of Belgian craft beers.

**Usage:** Belgian specialty beers: "blonde", "bruin", Amber, Dubbel or Triple.

**Percentage:** Up to 30% of the mash bill

Also available as organic

PARAMETER	UNIT	MIN	MAX
Moisture	%		8.0
Extract (dry basis)	%	76.0	
Wort colour	EBC (°L)	30 (11.8)	35 (13.7)

**Features:** Belgian Caramel malt. High temperature of germination. Taste development at up to 140°C, intense aroma.

**Characteristics:** Château Cara Ruby<sup>®</sup> malt imparts a rich caramel-sweet aroma and a toffee-like flavour, adding light amber to reddish colour to beer. A distinguishing characteristic of all caramel malts is glassiness. This glassy endosperm creates the desirable non-fermentable components that give a true caramel malt the ability to contribute to mouthfeel, head forming, retention and extended beer stability.

**Usage:** Brown Ales, Brune des Flandres, Bock, Scottish Ales

Percentage: Up to 25% of the mix

Also available as organic



#### 45 - 55 EBC 17.4 - 21.2°L

PARAMETER	UNIT	MIN	MAX
Moisture	%		8.0
Extract (dry basis)	%	78.0	
Wort colour	EBC (°L)	45 (17.4)	55 (21.2)
рН			6.0



## Château Cara Honey Malt

## Château Cara Arôme Malt

**Features:** Belgian amber caramel malt. Germination at high temperature, followed by roasting in a drum.

**Characteristics:** This malt gives a reddish hue to beers and hints of caramel, toffee and bread. It intensifies the beer body. This malt also promotes head formation and retention.

**Usage:** Ale and lager styles: red, amber, brown, Bock Beers and Dunkel Beers

**Percentage:** Up to 20% of the mash bill

Also available as organic

PARAMETER	UNIT	MIN	MAX
Moisture	%		6.5
Extract (dry basis)	%	75.0	
Wort colour	EBC (°L)	60 (23.1)	80 (30.5)

60 - 80 EBC

23.1 - 30.5°L

**Features:** Belgian aromatic caramel malt. Germination at high temperature, followed by roasting in a drum.

**Characteristics:** This malt gives beers a dark amber to coppery hue. It brings intense caramel and malty flavors with notes of biscuit. It significantly intensifies the beer's body, and promotes head formation and retention.

Usage: Any type of lager and ale styles

Percentage: Up to 20% of the mash bill

Also available as organic





#### 80 - 100 EBC 30.5 - 38.1 °L

PARAMETER	UNIT	MIN	MAX
Moisture	%		6.5
Extract (dry basis)	%	75.0	
Wort colour	EBC (°L)	80 (30.5)	100 (38.1)



## Château Cara Gold<sup>®</sup> Malt

#### 110 - 130 EBC 41.8 - 49.3°L

## Château Cara Crystal<sup>®</sup> Malt

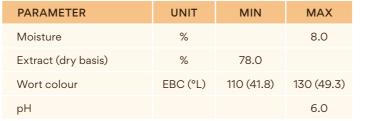
**Features:** A dark Belgian Caramel malt. High temperature of germination. Taste development at up to 150°C, intense aroma.

**Characteristics:** Château Cara Gold® malt imparts a strong caramel-sweet aroma, unique toffee-like and brown sugar flavour, adding a rich amber colour to beer. A distinguishing characteristic of all caramel malts is glassiness. This glassy endosperm creates the desirable non-fermentable components that give a true caramel malt the ability to contribute to mouthfeel, head forming and retention and extended beer stability.

#### Usage: Brown and dark beers

**Percentage:** Up to 20% of the mix

Also available as organic



**Features:** Dark Belgian Caramel malt. Germination at high temperature, followed by roasting in a drum.

**Characteristics:** This malt gives a dark amber to deep copper hue. It brings intense aromas of caramel, malt and biscuit. It significantly intensifies the beer's body, and it promotes head formation and retention.

**Usage:** Brown Ale, Dark Lager, Amber beer, Bock Beer

Percentage: Up to 15% of the mash bill

Also available as organic





#### 140 - 160 EBC 53.1 - 60.6°L

PARAMETER	UNIT	MIN	MAX
Moisture	%		6.0
Extract (dry basis)	%	74.0	
Wort colour	EBC (°L)	140 (53.0)	160 (60.6)



## Château Cara Terra<sup>®</sup> Malt

## Château Special Belgium<sup>®</sup> Malt

Features: Belgian Caramel malt with intense character. Germination at high temperature, followed by roasting in a drum.

Characteristics: This malt gives the beer a copper-brown hue. It brings intense flavors of caramel, toffee and bread, as well as notes of nuts. It contributes to a fuller body.

Usage: Bohemian Lagers, Porter, Stout, but also Bock, Dark Lager

Percentage: Up to 15% of the mash bill

PARAMETER	UNIT	MIN	MAX
Moisture	%		6.0
Extract (dry basis)	%	74.0	
Wort colour	EBC (°L)	170 (64.3)	220 (83.1)

170 - 220 EBC

64.3 - 83.1°L

Features: A very special Belgian dark malt, obtained through specific double roasting process.

Characteristics: Is used to produce a deep red to dark brown-black colour and fuller body. Unique flavour and aroma. Gives much colour and raisin-like flavour. Imparts a rich malty taste and a hint of nut and prune flavour. It may substitute for Chocolat and Black malt, if bitterness is not desired.

Usage: Abbey ales, dubbels, porters, brown ales, doppelbocks

Percentage: Up to 10% of the mix

Also available as organic





35

#### 260 - 320 EBC 98.1 - 120.6°L

PARAMETER	UNIT	MIN	MAX
Moisture	%		6.0
Extract (dry basis)	%	77.0	
Wort colour	EBC (°L)	260 (98.1)	320 (120.6)



## Château Cara Café<sup>®</sup> Malt

#### 350 - 450 EBC 131.8 - 169.3°L

## **Roasted Malts**

Features: Belgian Caramel malt with coffee notes. Germination at high temperature, followed by roasting in a drum.

Characteristics: This malt gives a brown hue to beers. It brings intense flavours of dark caramel, roasted nuts, and dried fruits. It strongly intensifies the beer body.

Usage: Amber beers, Stout, Bock Beer, October Beer, Lager, Dark Ale, Irish Red Ale, Barley Wine

Percentage: Up to 15% of the mash bill.

Also available as organic

PARAMETER	UNIT	MIN	MAX
Moisture	%		5.0
Extract (dry basis)	%	70.0	
Wort colour	EBC (°L)	350 (131.8)	450 (169.3)







## Château Biscuit<sup>®</sup> Malt

#### 45 - 55 EBC 17.4 - 21.2°L

## Château Café Light Malt

**Features:** A unique, very special Belgian malt. Lightly kilned, then lightly torrefied at up to 160°C.

**Characteristics:** Château Biscuit<sup>®</sup> malt produces a very pronounced "toasty" finish in the beer. Imparts a warm bread and biscuit-like aroma and flavour. Promotes a light to medium warm brown colour to the wort. This malt is used for obtaining a characteristic subtle roasted flavour and aroma in ales and lagers. Must be mashed with malts having a surplus of diastatic power.

**Usage:** All special beers and as well for English ales, brown ales and porters

Percentage: Up to 30% of the mix

Also available as organic 📝

PARAMETER	UNIT	MIN	MAX
Moisture	%		4.5
Extract (dry basis)	%	77	
Wort colour	EBC (°L)	45 (17.4)	55 (21.2)

**Features:** Belgian coffee light malt. Roasted at up to 200°C.

**Characteristics:** Château Café Light<sup>®</sup> malt imparts a dry and mild coffee flavour and aroma to beers. Adds a smooth mouthfeel and complexity to any brown or amber ale. Brings in a sweet aftertaste. Reinforces the colour of beer.

**Usage:** Amber and dark beers

Percentage: Up to 10% of the mix

Also available as organic



#### 220 - 280 EBC 83.1 - 105.6°L

PARAMETER	UNIT	MIN	MAX
Moisture	%		4.5
Extract (dry basis)	%	77.0	
Wort colour	EBC (°L)	220 (83.1)	280 (105.6)



## Château Café Malt

### Château Chocolat Light<sup>®</sup> Malt

**Features:** Belgian coffee malt. First slightly kilned, then roasted at up to 220°C.

**Characteristics:** Château Café malt imparts a distinct nutty coffee flavor and aroma to beers, brings in a "coffee" note in Stouts and Porters. Adds a smooth mouthfeel and complexity to any dark ale. Reinforces the colour of beer.

**Usage:** Stouts, porters, Scottish ale, dark Belgian style beer, and in small proportions in brown ales for hints of fresh roasted coffee

**Percentage:** Up to 10% of the mix

Also available as organic

PARAMETER	UNIT	MIN	MAX
Moisture	%		4.5
Extract (dry basis)	%	75.5	
Wort colour	EBC (°L)	420 (158.1)	520 (195.6)

420 - 520 EBC

158.1 - 195.6°L

**Features:** A pale version of our famous Château Chocolat. Roasted at up to 220°C.

**Characteristics:** Château Chocolat Light is the perfect middle ground between Château Café and Château Chocolat. Increasing the coloration, this malt will bring nutty and strong coffee notes to your beer while being less bitter than Château Chocolat. Will provide brown to dark hues and a delightful smooth mouthfeel.

**Usage:** Brown and black beers, such as brown ales, porters, and stouts

Percentage: Up to 7% of the mix



#### 550 - 650 EBC 206.8 - 244.3°L

PARAMETER	UNIT	MIN	MAX
Moisture	%		4.5
Extract (dry basis)	%	76.0	
Wort colour	EBC (°L)	550 (206.8)	650 (244.3)



## Château Chocolat Malt

#### 900 - 1100 EBC 338.1 - 413.1°L

## Château Black Malt

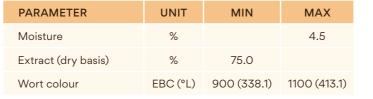
**Features:** Belgian chocolate malt. Torrefied at 230°C and then quickly cooled, as soon as the desired coloration is attained.

**Characteristics:** Château Chocolat malt is a highly roasted malt with a deep brown colour. This is where its name comes from. Is used to adjust the colour of beer and imparts a nutty, toasted flavour. Château Chocolat malt shares many of the characteristics of Black Malt but provides a less bitter flavour than Black malt and is lighter, because it is roasted for a slightly shorter period of time and the end temperatures are not so high.

**Usage:** Brown, strong, darker and black beers, such as porters, stouts and brown ales

**Percentage:** Up to 7% of the mix

Also available as organic



**Features:** Malt Black 1300 EBC. The darkest malted barley. Torrefied at up to 235°C.

**Characteristics:** Enhances the aroma of character beers by producing a more stringent flavour than other coloured malts. Imparts a slight burnt or smoky flavour.

Usage: Very dark beers, stouts and porters

Percentage: 3 - 6% of the mix

Also available as organic





#### 1150 - 1400 EBC 431.8 - 525.6°L

PARAMETER	UNIT	MIN	MAX
Moisture	%		4.5
Extract (dry basis)	%	73.0	
Wort colour	EBC (°L)	1150 (431.8)	1400 (525.6)



### Château Black of Black Malt

#### 650 - 950 EBC 244.3 - 356.8°L

## Château Roasted Barley®

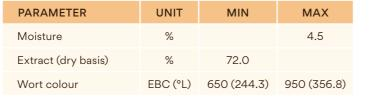
**Features:** A unique roasted malt. Torrefied at up to 240°C.

**Characteristics:** This very special roasted malt offers a great advantage: Château Black of Black gives the beer the flavour and aroma typical of the traditional Black malt without intensifying the beer's colour. Imparts wellbalanced and agreeable roasted notes to the finished beer. Now you can brew an ambercoloured beer with a more pronounced roasted character, which had not been possible until Castle Malting<sup>®</sup> conceived and introduced a unique technology for producing Château Black of Black.

**Usage:** From amber to very dark beers, Stouts and Porters

Percentage: Up to 5% of the mix

Also available as organic



₿ 100% ₿

EXCLUSIVELY

ROM THE FINI

**Features:** Ungerminated roasted barley. Torrefied at up to 230°C. The length of roasting time determines the darkness of the grain.

**Characteristics:** Château Roasted Barley is a highly roasted barley that imparts a burnt, grainy, coffee-like flavour to your beer. It has many characteristics of Château Black malt, though it is far more complex. It actually has some starch that can be converted during the mashing process, thus impacting the specific gravity. Château Roasted Barley will also contribute to the sweetness of the beer. If compared to Château Chocolat and Château Black malts, roasted barley produces the lightest coloured head. Imparts a deep red mahogany colour to beer and very strong roasted flavour. Gives dryness to Porters and Stouts.

**Usage:** Stouts, Porters, Nut Brown Ales and other dark beer styles

**Percentage:** 2-4% in Brown ales, or 3-10% in Porters and Stouts

Also available as organic 🗾



#### ey<sup>®</sup> 1000 - 1400 EBC 375.6 - 525.6°L

PARAMETER	UNIT	MIN	MAX
Moisture	%		4.5
Extract (dry basis)	%	65.0	
Wort colour	EBC (°L)	1000 (375.6)	1400 (525.6)



## Wheat Malts

## Château Wheat Blanc<sup>®</sup> Malt

Features: Belgian wheat malt. Kilned at up to 80 - 85°C.

Characteristics: Enhances the characteristic taste peculiar to wheat beers. Château Wheat Blanc malt is essential in making wheat beers but is also used in barley malt-based beers (3-5%) thanks to its protein level that gives the beer a fuller mouthfeel and enhanced head stability.

**Usage:** Wheat beers, white, light beers, beers with low or no alcohol

Percentage: Up to 35% of the mix

Also available as organic



#### 3.5 - 5.5 EBC 1.9 - 2.6°L

PARAMETER	UNIT	MIN	MAX
Moisture	%		5.5
Extract (dry basis)	%	84.0	
Wort colour	EBC (°L)		5.5 (2.6)
Total protein	%		14.0
Soluble protein	%	4.5	5.5
Viscosity	сP		1.9
рН		5.8	6.1

## Château Wheat Munich Light<sup>®</sup> Malt

## Château Wheat Munich<sup>®</sup> Malt

**Features:** A very special Belgian wheat malt of the Munich type. A lighter version of our Château Wheat Munich. Kilned at up to 95-100°C.

**Characteristics:** Not particularly dark in colour but richer in flavour than the standard Wheat malt. You will have a fuller body, more sparkling beer with a typical ale aroma.

**Usage:** Dark wheat beer styles, weizenbocks, stouts or in smaller proportions for body and head retention to other dark ales

Percentage: Up to 30% of the mix

Also available as organic 🗾

PARAMETER	UNIT	MIN	MAX
Moisture	%		5.0
Extract (dry basis)	%	83.0	
Wort colour	EBC (°L)	14 (5.8)	18 (7.3)
Total protein	%		14.0
Viscosity	сP		1.85

14 - 18 EBC

5.8 - 7.3°L

**Features:** A very special Belgian wheat malt of the Munich type. Kilned at up to 100-105°C.

**Characteristics:** Not too dark in colour but richer in flavour than our Château Wheat Munich Light. You will have a fuller body, and a more sparkling beer with a rich ale aroma.

**Usage:** Dark wheat beer styles, weizenbocks, stouts or in smaller proportions for body and head retention to other dark ales

Percentage: Up to 30% of the mix

Also available as organic



#### 21 - 28 EBC 8.4 - 11.1°L

PARAMETER	UNIT	MIN	MAX
Moisture	%		5.0
Extract (dry basis)	%	83.0	
Wort colour	EBC (°L)	21 (8.4)	28 (11.1)
Total protein	%		14.0
Viscosity	сР		1.85

## Château Wheat Arôme<sup>®</sup> Malt

#### 80 - 100 EBC 30.6 - 38.1°L

## Château Wheat Crystal Malt

**Features:** Belgian Wheat Arôme malt. Roasted at up to 150°C to develop a more intense aroma.

**Characteristics:** Château Wheat Arôme imparts to the beer a rich character of kilned wheat. This malt will add subtle notes of baked bread and biscuit to your beer. The beer will have a golden hue and a light to medium body. This malt will impart more aroma than Château Wheat Munich, while avoiding the slight coffee notes of Château Wheat Crystal.

**Usage:** Belgian Witbier, Hefeweizen, Kristallweizen, Dunkelweizens, Weizenbock.

**Percentage:** Up to 25% of the mix.

PARAMETER	UNIT	MIN	MAX
Moisture	%		6.5
Extract (dry basis)	%	78.0	
Wort colour	EBC (°L)	80 (30.6)	100 (38.1)
рН			6.0

**Features:** A very special Belgian roasted wheat malt. Roasted at up to 150-170°C.

**Characteristics:** Imparts a rich character of cooked wheat, corn flakes and a slight aroma of coffee to the beer. Increases the coloration and highlights the aromatic notes of baked bread and biscuit in your beer. The beer will have a golden to light amber colour and a light to medium body.

**Usage:** Belgian Witbier, Hefeweizen, Kristallweizen, Dunkelweizen, Weizenbock.

Percentage: Up to 20% of the mix.

#### 140 - 160 EBC 53.1 - 60.6°L

PARAMETER	UNIT	MIN	MAX
Moisture	%		6.5
Extract (dry basis)	%	78.0	
Wort colour	EBC (°L)	140 (53.1)	160 (60.6)
рН			6.0

#### Château Wheat Café<sup>®</sup> Malt 350 - 450 EBC 131.8 - 169.3°L

#### Château Wheat Chocolat Malt 800 - 1100 EBC 300.6 - 413.1°L

**Features:** Belgian Wheat Café malt. Roasted at up to 210°C.

**Characteristics:** Château Wheat Café imparts to the beer a rich character of roasted wheat. This malt will add coffee notes to your beer, but with a lower bitterness compared to its barley counterpart Château Café. The beer will have brown to dark hues and a delightfully smooth mouthfeel.

**Usage:** Dark beers, Bockbier, Altbier, Stout, Porter, or Brown ales

Percentage: Up to 20% of the mix

PARAMETER	UNIT	MIN	MAX
Moisture	%		5.5
Extract (dry basis)	%	77.0	
Wort colour	EBC (°L)	350 (131.8)	450 (169.3)
рН			6.0

**Features:** Belgian wheat chocolate malt. Malted wheat is roasted at 230°C and then quickly cooled as soon as the desired coloration is attained.

**Characteristics:** Château Wheat Chocolat malt is an intensely roasted malt, though not as intense as black malt. With the help of this malt a deep brown colour with hints of black coffee and bittersweet chocolate can be achieved in beer. The wheat version of Chocolat malt has more of a pronounced dark chocolate character compared to the barley version. This malt adds colour and flavour to a wide variety of dark beer styles and is used to smooth out certain English-style dark beers, such as stouts, porters, or brown ales.

**Usage:** Dunkelweizen, Altbier, Schwarzbiers Stouts, Porters and specialty ales

Percentage: Up to 20% of the mix

Also available as organic



PARAMETER	UNIT	MIN	MAX
Moisture	%		4.5
Extract (dry basis)	%	77.0	
Wort colour	EBC (°L)	800 (300.6)	1100 (413.1)

## Château Wheat Black Malt

#### 1100 - 1400 EBC 413.1 - 525.6°L

## Château Wheat Smoked Malt

**Features:** Château Wheat Black will impart the same deep coloration to the beer as our traditional barley Chateau Black malt.

**Characteristics:** Château Wheat Black is a very special roasted wheat malt that will add complex flavours to your beers, the most pronounced note being coffee with intense roasted characters. Thanks to our unique roasting technology, this malt will not bring any astringency to the beer. Please note, you will not obtain any taste typical of non-roasted wheat malts.

**Usage:** Dunkelweizen, Altbier, Black IPAs, Schwarzbiers, and specialty ales.

Percentage: Up to 20% of the mix

PARAMETER	UNIT	MIN	MAX
Moisture	%		4.5
Extract (dry basis)	%	77.0	
Wort colour	EBC (°L)	1100 (413.1)	1400 (525.6)

**Features:** Château Smoked Wheat Malt is produced by means of a traditional method, where malted wheat is smoked over beechwood in order to develop intense smoked notes, while preserving its malt characteristics, in particular pale color and enzymatic activity.

**Characteristics:** Château Smoked Wheat Malt gives a strong smoked aroma and flavor to the beer, brings the distinctive wheat taste and mouthfeel, and enhances the head formation and retention due to its high protein levels.

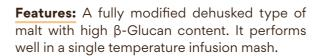
**Usage:** Smoked Ales and Lagers, Scottish Ale, and the Polish Grätzer Beer

Percentage: Up to 15% of the mix

#### Phenols 10 - 15 ppm

PARAMETER	UNIT	MIN	MAX
Moisture	%		5.5
Extract (dry basis)	%	80.0	
Wort colour	EBC (°L)	4 (2.0)	12 (5.1)
Total protein	%	10.0	13.0
Viscosity	сP		1.9
Diastatic power	WK	360	
Friability	%	70.0	
Glassiness (whole grains)	%		2.0
Saccharification time	min		15
Phenols	ppm	10	15

## Malts from Other Grains



e Malt

Château

Characteristics: Gives a golden colour to your beer. This malt imparts a unique touch of rye flavour and adds an interesting complexity, a new twist in many well-known beer styles.

Usage: Rye ales and lagers, special beers, seasonal beers

**Percentage:** Up to 30% of the mix

Also available as organic



# **3 - 8 EBC 1.7 - 3.6°L**

PARAMETER	UNIT	MIN	MAX
Moisture	%		6.0
Extract (dry basis)	%	83.0	
Wort colour	EBC (°L)	3 (1.7)	8 (3.6)
Total protein	%		11.0
Friability	%		80
Glassiness (whole grains)	%		3
Saccharification time	min		15

## Château Oat Malt

#### max 5 EBC 2.4°L

### **Features:** Château Oat is produced from naked oat kernels. This type of malt has a very low diastatic power and moderate extract values.

**Characteristics:** Château Oat will give a distinctive silkiness to your beer. Great for enhancing body, head retention, and flavour of dark beers. Used as a flavour adjunct, it enhances biscuit flavours in your beer and gives it a unique texture and a creamy mouthfeel. Adds texture and flavour to any dark English beer style.

**Usage:** Dark beers, porters, stouts, robust British ales, winter beers, NEIPA

Percentage: Up to 15% of the mix

Also available as organic

PARAMETER	UNIT	MIN	MAX
Moisture	%		7.0
Extract (dry basis)	%	80.0	
Wort colour	EBC (°L)		5 (2.4)
Total protein	%		14.0
Saccharification time	min		60

**Features:** Château Spelt is a pale, wellmodified type of malt. Made from a hardgrained variety of heirloom wheat (in particular Triticum Spelta), it has a higher protein level when compared to other wheat malts.

**Spelt Malt** 

Château

**Characteristics:** It imparts a sweet nutty flavour, adds a spicy aroma and an earthy character to your beer. Great for Belgian Saison and Wheat beer styles.

**Usage:** Belgian saison, wheat beers, special beers

Percentage: Up to 15% of the mix

Also available as organic 📝





PARAMETER	UNIT	MIN	MAX
Moisture	%		6.0
Extract (dry basis)	%	79	
Wort colour	EBC (°L)	3 (1.7)	7 (3.2)
Total protein	%		17.0

## Château Buckwheat Malt

#### 4 - 15 EBC 2.1 - 6.2°L

## Château Emmer Malt

**Features:** Malted from a pseudo-cereal, Château Buckwheat malt is used to produce gluten-free beer. May contain traces of other malt grains containing gluten.

**Characteristics:** Château Buckwheat malt is used in the production of gluten-free beer. Adds a particular nutty and malty flavour to your beer. It also can be used in specialty beers to render a rich and deep tone. NB! Buckwheat malt has no diastatic power.

**Usage:** Any type of gluten-free beer

Percentage: Up to 40% of the mix

Also available as organic

PARAMETER	UNIT	MIN	MAX
Moisture	%		5.0
Extract (dry basis)	%	66.0	
Wort colour	EBC (°L)	4 (2.1)	15 (6.2)
Total protein	%		11.0

**Features:** Emmer is an ancient hulled wheat variety (Triticum dicoccum). It was one of the first domesticated grains, and was commonly grown in antiquity. Recently, its popularity has increased due to the renewed interest in healthier foods and drinks, as Emmer is relatively lower in gluten and richer in minerals compared to modern wheat.

**Characteristics:** Dehusked cereal. It gives a light body, a refreshing character, and aromatic notes of honey to the beer. Its high level of proteins gives the typical turbidity of a wheat beer and enhances head retention.

**Usage:** German-style "Emmerbier", ancient-styles as Gallic or Egyptian beers, or as an option to wheat as an adjunct

Percentage: Up to 40% of the mix

61

#### 2.5 - 5 EBC 1.5 - 2.4°L

PARAMETER	UNIT	MIN	MAX
Moisture	%		5.5
Extract (dry basis)	%	81.0	
Wort colour	EBC (°L)	2.5 (1.5)	5 (2.4)
Total protein	%	10	20

## Malts for Whisky and Distilling



## Château Distilling<sup>®</sup> Malt

**Features:** For the production of Château Distilling malt, barley is steeped to 44 - 46% moisture, slightly higher than normally required for Pilsen- or Lager-style malts. Germination temperatures vary between 12°C - 16°C for a period of five days. Kilning cycles start at 50° - 60°C rising to 70° - 75°C.

**Characteristics:** Used for the production of premium-quality whisky, Château Distilling promotes high fermentability, adequate enzyme potential and sufficient soluble nitrogen (protein) levels. Our Château Distilling malt is gently kilned to preserve enzymes and maximize fermentability.

Usage: Any type of whisky

Percentage: Up to 100% of the mix

Also available as organic 🗾

#### 2.5 - 4.5 EBC 1.5 - 2.2°L

PARAMETER	UNIT	MIN	MAX
Moisture	%		4.5
Extract (dry basis)	%	80.0	
Extract (difference fine- coarse)	%		2.0
Wort colour	EBC (°L)	2.5 (1.5)	4.5 (2.1)
Post coloration	EBC (°L)		6.0 (2.8)
Total protein	%		11.5
Soluble protein	%	3.5	4.4
Kolbach Index	%	35.0	45.0
Friability	%	80.0	
Glassiness (whole grains)	%		2
Predicted spirit yield (PSY)	L/t	406.0	



## Château Peated Malt

#### Phenols 5 ppm

## Château Whisky Light<sup>®</sup> Malt

**Features:** Peated malt is created by smoking the malted barley over a fire made from Scottish peat during kilning. The relatively mild processing temperatures help to maintain the enzymatic activity and other desirable brewing characteristics.

**Characteristics:** Peated malt is a crucial ingredient in the production of Scotch whisky and other smoked whiskeys, as it provides a distinctive smoky flavor and aroma that is characteristic of many types of Scotch.

In addition to its use in whisky, peated malt is also ideal for brewing smoked beer styles, particularly classic German smoked styles. When brewed with Château Peated malt, smoked beer will have a spicy aroma, smoky flavor reminiscent of a forest wood fire, a rich head, and a sparkling ale-like mouthfeel.

**Usage:** Scotch whisky, Scottish ale, stouts, porters, smoked beer, and special beers

**Percentage:** Up to 100% of the mix for whiskey and up to 10% of the mix for beers

Also available as organic

PARAMETER	UNIT	MIN	MAX
Moisture	%		4.5
Extract (dry basis)	%	81.0	
Extract (difference fine-coarse)	%	1.0	2.5
Wort colour	EBC (°L)		3.5 (1.9)
Total protein	%		11.7
Soluble protein	%	3.5	4.4
Kolbach Index	%	35.0	45.0
Viscosity	сP		1.6
Beta-glucans	mg/L		250
рН		5.6	6.0
Diastatic Power	WK	250	
Friability	%	80.0	
Glassiness (whole grains)	%		2.5
PDMS			5
Filtration time		no	rmal
Saccharification time	min		15
Clarity of wort		clear	
Calibration - above 2.5 mm	%	90.0	
Calibration - rejected	%		2
Phenols	ppm	5	10

**Features:** Our Château Whisky Light<sup>®</sup> malt is smoked during kilning with the best Scottish peat. Whisky malts have a longer storage life.

**Characteristics:** Imparts a delicate character of peat and smoke. An ideal ingredient in a very special whisky recipe. In higher proportions gives your whisky a rich smoky and peaty flavour.

**Usage:** Any type of whisky for the distinct smoky flavour of genuine Scotch whisky.

Percentage: Up to 100% of the mix

Also available as organic



#### Phenols 15 - 25 ppm

PARAMETER	UNIT	MIN	MAX
Moisture	%		4.5
Extract (dry basis)	%	80.0	
Extract (difference fine- coarse)	%		2.0
Wort colour	EBC (°L)	2.5 (1.5)	4 (2.1)
Total protein	%	11.	5
Soluble protein	%	3.5	4.4
Kolbach Index	%	35.0	45.0
Friability	%	80.0	
Glassiness (whole grains)	%		2.5
Saccharification time	Minutes		15
Homogeneity	%	90.0	
Predicted spirit yield (PSY)	L/t	400.0	
Phenols	ppm	14	25



## Château Whisky® Malt

Phenols 30 - 40 ppm

**Features:** Our Château Whisky<sup>®</sup> malt is smoked during kilning with the best Scottish peat. Whisky malts have a longer storage life.

**Characteristics:** Imparts a delicate character of peat and smoke. An ideal ingredient in a very special whisky's recipe. In higher proportions gives your whisky a rich smoky and peaty flavour.

**Usage:** Any type of whisky for the distinct smoky flavour of genuine Scotch whisky.

**Percentage:** Up to 100% of the mix

Also available as organic

PARAMETER	UNIT	MIN	MAX
Moisture	%		4.5
Soluble extract (0.2 mm)	%	81.0	
Fine-coarse extract difference	%		2.0
Wort colour	EBC (°L)		4 (2.1)
Total protein	%		11.5
Soluble protein	%	3.5	4.4
Kolbach Index	%	35	45
Friability	%	80.0	
Saccharification time	Min	15	
Predicted spirit yield (PSY)	L/t	400	
Phenols Château Whisky	ppm	35	40



## Château Rye Malt

**Features:** A fully modified dehusked type of malted rye dried in a kiln.

**Characteristics:** Rye malt can be used in conjunction with other malted grains, such as distilling barley malt, to make a rye whiskey mash. It imparts a unique touch of rye flavour and adds an interesting complexity to your whisky, giving it a spicy and subtle fruity taste. The offered spiciness is often described as peppery, with notes of cinnamon, clove, and nutmeg. The fruitiness can be reminiscent of apples, pears, or berries.

Rye malt is one of the main grains used in the production of American rye whiskey, which must be made from a mash that contains at least 51% rye malt. Rye whiskey is known for its unique flavor profile, which is often described as drier, spicier, and more assertive than other types of whiskey.

Usage: Rye whiskey, gin, vodka, beer and kvass.

Percentage: Up to 60% of the mix

Also available as organic



## **3-8 EBC 1.7 - 3.6°L**

PARAMETER	UNIT	MIN	MAX
Moisture	%		6.0
Extract (dry basis)	%	83.0	
Wort colour	EBC (°L)	3 (1.7)	8 (3.6)
Total protein	%		11.0
Friability	%		80
Glassiness (whole grains)	%		3
Saccharification time	min		15

## Flakes & Adjuncts

### Château Chit Barley Malt Flakes

**Features:** A lightly kilned type of malt produced from steeped barley that has been germinating for a very short period of time.

**Characteristics:** Chit Barley Malt Flakes retain many of the characteristics of raw barley and are used to improve foam stability and to balance malt with high solubility. Impart a rich dry flavour to beer and are used primarily in stouts. This malt improves head formation and stability.

Usage: Any type of beer

Percentage: Up to 25% of the mix

Also available as organic



#### 3 - 7 EBC 1.7 - 3.2°L

PARAMETER	UNIT	MIN	MAX
Moisture	%		11.0
Extract (dry basis)	%	77.0	
Wort colour	EBC (°L)	3 (1.7)	7 (3.2)
Total protein	%		11.5

### Château **Chit Wheat** Malt Flakes

5 - 9 EBC 2.4 - 3.9°L

### Château **Oat Flakes**

Features: Flattened grains of chit wheat malt. A lightly kilned type of malt produced from steeped wheat that has been germinating for a very short period of time.

**Characteristics:** Chit wheat malt flakes retain many of the characteristics of raw wheat and are used to improve foam stability and balance malt with high solubility. The flakes can be added directly into the mash.

**Usage:** Any type of beer

**Percentage:** Up to 25% of the mix

Also available as organic

PARAMETER	UNIT	MIN	MAX
Moisture	%		10.0
Extract (dry basis)	%	77	
Wort colour	EBC (°L)	5 (2.4)	9 (3.9)
Total protein	%		12.0


Features: Château Oat Flakes are a pregelatinized starch brewing adjunct produced from selected naked oat kernels that undergo a flaking process, during which the entire kernel is steamed and passed through heated rollers to open the starch structure within the kernel endosperm. Contain a moderate level of lipids and high levels of glucans and proteins that have to be taken into account when composing your recipe and planning the brewing process.

Characteristics: Château Oat Flakes give a creamy and silky mouthfeel and enhance the body and head retention of the beer, due to their high glucan and protein levels.

Usage: English Porter, Stout, New England IPA, and Belgium Wit beers

Percentage: Up to 10% of the mix

Also available as organic





PARAMETER	UNIT	MIN	MAX
Moisture	%		13.0
Extract (dry basis)	%	69.5*	
Wort colour	EBC (°L)	4 (2.1)	
Total protein	%	13.	5*

### Château Maize Flakes

### Château Rice Flakes

**Features:** Château Maize Flakes are a pregelatinized starch brewing adjunct produced from selected maize kernels that undergo a flaking process, during which the entire kernel is steamed and passed through heated rollers to open the starch structure within the kernel endosperm. Also, Château Maize Flakes contain low levels of lipids and proteins and a high level of carbohydrates proteins that have to be taken into account when composing your recipe and planning the brewing process.

**Characteristics:** Help to lighten the body and flavor of the beer and have a refreshing effect, contributing to a clean and crisp mouthfeel and a beautiful pale colour. Château Maize Flakes have a slightly darker coloration and give a slightly sweeter finish to the beer compared to Château Rice Flakes.

**Usage:** American Lagers, American Light Lagers, and light beers

Percentage: Up to 20% of the mix

PARAMETER	UNIT	MIN	MAX
Moisture	%		13.5
Extract (dry basis)	%	81.6*	
Wort colour	EBC (°L)	3.5 (	1.9)
Total protein	%	7.0	)*

**1.7 - 2.1°L** 

**Features:** Château Rice Flakes are a pregelatinized starch brewing adjunct produced from selected naked rice kernels that undergo a flaking process, during which the entire kernel is steamed and passed through heated rollers to open the starch structure within the kernel endosperm. They contain low levels of lipids and proteins, and a high level of carbohydrates that have to be taken into account when composing your recipe and planning the brewing process.

**Characteristics:** Château Rice Flakes help to lighten the body and flavour of the beer and have a refreshing effect, contributing to a clean and crisp mouthfeel and a beautiful pale colour. Have a lighter coloration and give a harsher dry finish to the beer compared to Château Maize Flakes.

**Usage:** American Lagers, American Light Lagers, and light beers

Percentage: Up to 20% of the mix



PARAMETER	UNIT	MIN	MAX
Moisture	%		13.0
Extract (dry basis)	%	72.8*	
Wort colour	EBC (°L)	2.5 (	1.5)*
Total protein	%	7.5	5*

### Château Acid Malt

### Château Diastatic

**Features:** It is an acidulated barley malt, which has undergone an additional acidulation process. This malt lowers the mash pH and is used when brewing with bicarbonate-rich water.

**Characteristics:** Château Acid Malt improves the performance of hydrolytic enzymes and provides a better mash performance. It intensifies the fermentation process by adjusting the pH level. Acid malt enhances a well-rounded taste in your beer and gives stability to its flavour.

**Usage:** Any ale or lager, wheat beers, light beers for optimizing the pH level

**Percentage:** Up to 5% of the mix

Also available as organic

PARAMETER	UNIT	MIN	MAX
Moisture	%		10.0
Extract (dry basis)	%	74	
Wort colour	EBC (°L)	6 (2.8)	16 (6.6)
Total protein	%		11.5
Acidity		40	
рН			4.5

6 - 13 EBC

2.8 - 5.4°L

**Features:** An enzymatic malt. Produced from the finest European barley varieties.

**Characteristics:** Provides the necessary diastatic power in mashing when low-enzyme malt or unmalted grain is used and raises the extraction efficiency.


Usage: Any type of beer

Percentage: Up to 30% of the mix

Also available as organic

#### 2.5 - 4.0 EBC 1.5 - 2.1°L

PARAMETER	UNIT	MIN	MAX
Moisture	%		7.0
Extract (dry basis)	%	80.0	
Extract difference fine- coarse	%	1.5	2.5
Wort colour	EBC (°L)	2.5 (1.5)	4 (2.1)
Total protein	%		11.5
Soluble protein	%	3.5	4.5
Hartong 45°	%	35	45
Viscosity	сP		1.6
Diastatic power	WK	380	
Friability	%	78.0	
Glassiness (whole grains)	%		3
Saccharification time	min		15



### Storage & shelf life:



Keeping your malt fresh and safe, preserving its unique properties and characteristics is of utmost importance for brewing success. We, Castle Malting<sup>®</sup>, with our particularly strong commitment to quality, do care about the eventual performance of our malts and we are really happy only when our malts fulfill their extraordinary potential, that is when they become the source of a perfect pint.

We suggest using all whole grain products within 18-24 months from the date of manufacture and all milled products within 3 months if the following recommendations are respected.

#### WHAT REALLY MATTERS

#### Temperature

A temperature range from 5 to 22 °C is essential to maintain and preserve your malt's desirable properties and qualities. A higher temperature offers favorable conditions for various unwanted insects, microorganisms and fungi to develop and eventually ruin the malt quality.

#### Humidity

Malt is hygroscopic. The dryer the storage conditions the better for the malt. Relative Humidity in a malt storing facility has to be ideally less than 35%. Unwanted microorganisms and fungi develop faster under humid conditions. However, keeping your malt in a very cool and dry place and then expose it to a warm humid environment will result in condensation with the consequent deterioration of your malt's quality.



#### Fresh clean air, ventilation

An absolute must! Your malt will absorb any paint traces, fumes, smoke, chemical substances residuals, food production odours, and other agricultural products' odours. This will have a disastrous effect on your beer. Not letting the malt bags lying directly on the floor or to be in contact with the walls will contribute to better ventilation of your storage facility. The better the ventilation, the cleaner and dryer the air.

#### Love and care

They do really matter, indeed. Love your malt and take good care of it. Monitor its temperature, humidity and overall condition on a permanent, regular, continual basis. Establish and apply your own detailed handling and storage protocols. Ensure and maintain adequate storing conditions. Your malt will never demonstrate ingratitude. It will reciprocate. It will take proper care of your beer.

12 HOI 22 HOZ USL

W COLD 130 EBC



Château malts are packed at a rate of 600 bags per hour and stored at our 5 000 sgm distribution center in Ghlin. The dispatch area permits to prepare daily up to 40 orders ready for loading within 24 hours. The facility offers easy access to the trucks and a parking capacity of twenty vehicles, allowing a maximum fluidity of operations. It is situated at only 1 km from the motorway in close proximity to Europe's main transportation arteries.

Château malts and all the other ingredients can be delivered on ExW, FCA, FOB, CPT, CFR, CIF, DAP or other Incoterms basis upon request.

The total quantity per pallet, truck or container may vary depending on the type(s) of malt and container.

"Mixed-pallet" deliveries (several malt types per pallet) and other packaging solutions are possible upon request.

Yeast, hops, spices, caps, candy sugars or other sugar products can be delivered together with your malt order, which means without any additional freight cost!

For crushed malt, the malt quantity per pallet is maximum 750 - 800 kg.

#### Malt packaging solutions for sea and intercontinental deliveries

- Bulk in liner bag in container
- In 25 kg bags loose in container
- In 50 kg bags loose in container

In 25 kg bags on export pallets 110x110 cm (of up to 1 300 kg ead in container

In Big Bags of 400 - 1300 kg on export pallets 110x110 cm in con

#### Malt packaging solutions for intracontinental deliveries

Bulk in trucks / pulverulent tank trucks

In 25 kg bags on exchangeable euro pallets 80x120 cm (825kg o

In 25 kg bags on pallets 110x110 cm (of up to 1 300 kg each) in tr

In Big Bags of 400 - 1300 kg on pallets 110x110 cm in trucks



5	Quantity per 20-foot container	Quantity per 40-foot container
	up to 17 000 kg	up to 26 500 kg
	up to 17 000 kg	up to 26 500 kg
	up to 17 000 kg	up to 26 500 kg
ch)	up to 13 000 kg	up to 26 000 kg
ontainer	up to 13 000 kg	up to 26 000 kg

	Approximate quantity per truck
	Up to 25 000 kg
each) in trucks	Up to 24 000 kg
rucks	Up to 24 000 kg
	Up to 24 000 kg

### Yeast

# Beer beauty and yeast

Castle Malting<sup>®</sup> provides you with the best brewing dry yeasts in the world



Active dry yeast	Bacteria	Fermentation aids Functional products	Safspirit
Beers, Classic Ales, Special Beer types, Original Lagers	Sour Beers	For different beer styles	Whisky & Spirits
SafAle BE-134 SafAle S-04 SafAle T-58 SafAle WB-06 SafAle F-2 SafBrew LA-01 SafLager S-23 SafLager W-34/70 SafBrew LD20 SafBrew BR-8 SafAle BE-256 SafAle BE-256 SafAle US-05 SafAle S-33 SafAle K-97 SafBrew HA-18 SafBrew DA-16 SafLager S-189	SafSour LP-652 SafSour LB1	SpringFerm BR-2 Spring'Blanche	SafSpirit D-53 SafSpirit CO-16 SafSpirit M-1 SafSpirit GR-2 SafSpirit USW-6 SafSpirit FD-3 SafSpirit HG-1 SafSpirit C-70 SpringFerm NAB

The complete range of our yeasts can be found on our website:



## Hops

### Don't worry be hoppy

Castle Malting<sup>®</sup> offers about **200** varieties of hops, in **cones** and **pellets**, from all over the world. Order your hops together with your malt at special prices and no additional transport costs!

France	Belgium	Austria
Triskel	Phoenix	Select Spa
Elixir	Centennial	Tradition
Mistral	Cascade	Aurora
Mistral Barbe Rouge Brewers Gold Aramis Cascade Strisselspalt <b>UK</b> Challenger Phoenix East-Kent Golding Admiral Bramling Cross Pilgrim Target First Gold Fuggle Goldings Sovereign Simcoe Pilot	Cascade Poland Lubelski Marynka Magnat Junga Sybilla Izabella Oktawia Lublin Slovenia Styrian Golding Aurora Bobek Styrian Wolf Styrian Cardinal Styrian Dana Magnum Styrian Eagle	Aurora Perle Spain Millenium Willamette Germany Cascade Nugget Mandarina Hallertau I Perle Huel Melo Hallertau I Herkules Hersbruck Northern I Polaris Tettnang Tradition Spalter Se
WGV	Styrian Eagle Styrian Kolibri	Hallertau

#### Also available as organic



The complete range of our organic and conventional hops can be found on our website:

palt	<b>Czech Rep.</b> Saaz
	Sladek
	Premiant
	Kazbek
	USA
n	Chinook
te	Amarillo
/	Willamette
	Columbus
	Citra
na Bavaria	Mosaic
Mittelfruh	Cascade
	Centennial
on	Crystal
Blanc	Ekuanot
	El Dorado
ker	Lemondrop
Brewer	Simcoe
	Vanguard
	Summit
	Azacca
elect	Santiam
Smaragd	Sabro

**Canada** Triple Perle Newport

South Africa African Queen

#### **New Zealand** Nelson Sauvin Pacific Jade Kohatu Wai-ti Wakatu Motueka Dr. Rudi Rakau Riwaka Waimea Taiheke Super Alpha Sticklebract Pacific Gem Australia

#### Galaxy Topaz Enigma Ella





### Spice up your beer

Discover with **Castle Malting**<sup>®</sup> a broad spectrum of spices to add an extra warming character, a little twist that can really transform the flavour of your beer. Spices open your beers to an infinite variety of aromas and unforgettable taste. With our spices you can find the way to create a truly unique specialty beer.

bitter orange peels (¼ / chopped / powder / whole) sweet orange peels (chopped/ ribbons / powder) liquorice sweet root (chopped / powder) liquorice sweet root extract	ginger roots chamomile fl cardamon (g cinnamon (p clove
(pastilles / sticks / blocs) lemon verbena leaf (chopped / whole) black pepper (whole) star anise (whole / chopped / powder)	cumin seed heather flow juniper berrie hibiscus flow jasmine flow

The complete range of our organic and conventional spices can be found on our website:

"The Belgians are the greatest users of herbs and spices in beer. Even a relatively conventional Belgian brew sometimes turns out to contain spices."

#### Michael Jackson, the Beer Hunter

ella (seeds/powder)	Irish moss
(chopped / powder)	elecampane
owers	grains of paradise
reen / fruit)	angelica root
owder)	sweet woodruff
owder)	vanilla pods
	lemon peel
<b></b>	
er	lemongrass calamus root
9S	
ers	orris root bitter almond hulled
er	bitter almond hulled



## Sugar

### The sweet taste of your success

Belgian Candy Sugars are commonly used in brewing, especially in stronger Belgian beers such as Dubbel and Tripel to boost the alcohol content without adding extra body to the beer. Belgian Candy Sugars help maintain the high alcohol content of beers without making them overly malty or sweet.

White candy sugar (pieces)Dark candy sugar (pieces)Cassonade (brown sugar) lightCassonade (brown sugar) darkCassonade (brown sugar) extra darkCandimic 73% lightCandimic 73% darkCandimic 78% darkBurnt Syrup BS 5000Caramel P32 (E150c)Belgogluc HM 70/75%HDE (glucose syrup)

Also available as organic



The complete range of our organic and conventional sugars can be found on our website:

To enhance the smoothness of your beers, to add more strength and bring in new aromas, Castle Malting® offers you another special ingredient of Belgian beers - Belgian Candy Sugars and other natural sugar products.

Maltodextrine 170 Fructomix F85-75% (Fructose Syrup) Crystalline Fructose Liquid Trisuc 73% Invertsuc 70 (Invert Sugar 70%) Cane sugar granulated (only organic) Beet Sugar White Lactose Molasse Jerrycan Refined Cane Sugar Dextrose Monohydrate S Crystal beet sugar



TERO Cerveza Artesanal Montevideo, Uruguay

CASTLE

MAL

## Beerrecipes

Ret

### Belgian Wheat Beer

#### Description

Belgian Wheat Beer is traditionally considered to be a summer drink. It is usually consumed as an aperitif with a slice of orange or lemon.

#### Serving

Glass: Pint Beer Chalice Temperature: 4-8°C

#### Recipe for 100 L

MALT		
Château Pilsen® 2RS	75%	14.1 kg
Château Wheat Blanc	25%	4.7 kg
HOPS		
Magnum (12.0% aa)	21.8 IBU	70 g
Styrian Golding (4.0% aa)	1.4 IBU	70 g
Citra (12.0% aa)	4.8 IBU	70 g
YEAST		
SafAle WB-06	70 g	
SPICES		
Bitter orange peel	100 g	
Cumin	40 g	
Coriander	30 g	



ABV	Colour	Bitterness
5.5%	8 EBC	28 IBU

#### BREWER'S TIP

For better filtration, add 1-2% Rice hulls.

To promote a good banana aroma, under-pitch slightly (0.5g/L). Low or no aeration of the wort. Ferment at high temperatures (22-26 °C) with no counter-pressure.

#### Step 1: Mashing

Mash-in and follow the profile below: **pH:** 5.3 **Mix ratio:** 3.0 L/kg

Mash-in at 63°C

Rest for 40min at 63°C

Rise to 68°C at 1°C/min. Rest for 15 min at 68°C Rise to 72°C at 1°C/min. Rest for 10 min at 72°C and do the **Iodine Test** 

Rise to 78°C at 1°C/min. Rest for 2 min at 78°C to **mash out** 

Once the mash is done, filter and sparge with water at 78°C

#### Step 2: Boiling

Boil for 90min.

Hop addition 1: After 30 min add Magnum. Hop Addition 2: After 80 min add Citra. Hop Addition 3: After 85 min add Styrian Goldings. Spices Addition: After 85 min add spices. Whirlpool to remove the trub

Total evap	Batch size	OG	Efficiency
9.0%	100 L	12.5°P	85%

For further information & service please contact us at info@castlemalting.com

### Step 3: Fermentation and Maturation

Cool down the wort to 20°C and pitch the yeast. Ferment at 20°C for 2 days then rise to 24°C. Once the fermentation is done (FG reached and offflavors removed – about 7 days), drop the temperature to 8°C and rest for 1 day, and then harvest the yeast. Drop the temperature to 2°C and rest for 7 days.

Attenuation	FG
82%	2.30°P

### Step 4: Cold Aging and Packaging

Cold age the beer at 0°C for 5 days, remove the residual yeast, and carbonate until **3.0 volumes of**  $CO_2$ . The beer is ready to package and drink. Enjoy!

\*For refermentation in the bottle, add brewing sugar and SafAle F-2.

### Belgian Amber Beer

#### Description

The combination of Château Abbey and Château Cara Ruby gives this beer a beautiful amber color with a great touch of sweet maltiness. Refreshing and drinkable beer.

#### Serving

Glass: American Pint Glass Temperature: 4 - 8°C

#### Recipe for 100 L

MALT		
Château Pilsen® 2RS	60%	13.5 kg
Château Munich Light®	30%	6.7 kg
Château Abbey®	6%	1.3 kg
Château Cara Ruby®	4%	0.9 kg
HOPS		
Saaz (3.5% aa)	18	80 g
Hallertau Mittelfruh (4.5% aa)	14	0 g
YEAST		
SafAle S-33	8	0 g



ABV	Colour	Bitterness
6.5%	22 EBC	20 IBU

#### BREWER'S TIP

Keep the yeast pitching rate high at 0.75- 0.8 g/L for a cleaner fermentation.

#### Step 1: Mashing

Mash-in and follow the profile below: pH: 5.3 Mix ratio: 2.8 L/kg

Mash-in at 63°C

Rest for 40min at 63°C

Rise to 68°C at 1°C/min. Rest for 15 min at 68°C Rise to 72°C at 1°C/min. Rest for 10 min at 72°C and do the **lodine Test** 

Rise to 78°C at 1°C/min. Rest for 2 min at 78°C to **mash out** 

Once the mash is done, filter and sparge with water at 78°C

#### Step 2: Boiling

Boil for 60min.

Hop addition 1: After 10 min add 90 g of Saaz and 70g of Hallertau Mittelfruh.

Hop addition 2: After 55 min add 90 g of Saaz and 70g of Hallertau Mittelfruh.

Whirlpool to remove the trub

Total evap	Batch size	OG	Efficiency
6.0%	100 L	14.5°P	85%

For further information & service please contact us at info@castlemalting.com

### Step 3: Fermentation and Maturation

Cool down the wort to 16°C and pitch the yeast.

Ferment at 16°C for 2 days then rise to 20°C. Once the fermentation is done (FG reached and off-flavors removed – about 7 days), drop the temperature to 8°C and rest for 1 day, and then harvest the yeast. Drop the temperature to 2°C and rest for 7 days.

Attenuation	FG
81%	2.80°P

### Step 4: Cold Aging and Packaging

Cold age the beer at -1°C for 5 days, remove the residual yeast, and carbonate until **2.6 volumes** of  $CO_2$ . The beer is ready to package and drink. Enjoy!

\*For refermentation in the bottle, add brewing sugar and SafAle F-2.

### Blond **Rye Beer**

#### Description

Pale yellow to gold in color, with a well-constructed white head. Bitterness tends to be moderate, to allow the often spicy and sour-like rye characteristics to assert themselves.

#### Serving

**Glass:** Tulip Glass Temperature: 4-8°C

#### Recipe for 100 L

MALT		
Château Pilsen 2RS	70%	18.8 kg
Château Wheat Blanc	10%	2.7 kg
Château Rye	20%	5.4 kg
HOPS		
Perle (8.0% aa)	12.5 IBU	50 g
Cascade (6.0% aa)	8.8 IBU	50 g
Amarillo (9.5% aa)	2.5 IBU	50 g
Saaz (3.5% aa)	1.3 IBU	50 g
YEAST		
SafAle BE-256	8	0 g



ABV	Colour	Bitterness
8.5%	11 EBC	25 IBU

#### BREWER'S TIP

Rye brings a unique spicy and crisp flavor to the beer, you can play with the percentage of it in the grain bill. But do not add more than 30%.

#### Step 1: Mashing

Mash-in and follow the profile below: **pH:** 5.3 **Mix ratio:** 2.5 L/kg

Mash-in at 63°C Rest for 50min at 63°C Rise to 72°C at 1°C/min Rest for 20min at 72°C and do the lodine Test Rise to 78°C at 1°C/min Rest for 2min at 78°C to mash out

Once the mash is done, filter and sparge with water at 78°C

#### Step 2: Boiling

Boil for 75min.

Hop addition 1: After 15 min add Perle and Cascade. Hop Addition 2: After 60 min add Saaz. Hop Addition 2: After 70 min add Amarillo. Whirlpool to remove the trub

Total evap	Batch size	OG	Efficiency
7.5%	100 L	17.5°P	85%

For further information & service please contact us at info@castlemalting.com

#### Step 3: Fermentation and Maturation

Cool down the wort to 22°C and pitch the yeast. Ferment at 22°C for 2 days then rise to 25°C. Once the fermentation is done (FG reached and off-flavors removed - about 7 days), drop the temperature to 8°C and rest for 1 day, and then harvest the yeast. Drop the temperature to 2°C and rest for 10 days.

Attenuation	FG
86%	2.45°P

#### Step 4: Cold Aging and Packaging

Cold age the beer at -1°C for 5 days, remove the residual yeast, and carbonate until 2.8 volumes of CO<sub>2</sub>. The beer is ready to package and drink. Enjoy!

\*For refermentation in the bottle, add brewing sugar and SafAle F-2.

### Belgian Dark Abbey Beer

#### **Description**

A beer of character with a rich malt flavour and a well-balanced bitterness. Leaves a subtle aftertaste of burnt wood.

#### Serving

Glass: Tulip Glass Temperature: 4-8°C

#### Recipe for 100 L

MALT		
Château Pilsen 2RS	34%	10.1 kg
Château Pale Ale®	34%	10.1 kg
Château Cara Blond®	15%	4.4 kg
Château Crystal®	15%	4.4 kg
Château Chocolat	2%	0.6 kg
HOPS		
Hallertau Tradition (5.5% aa)	25.2 IBU	160 g
Tettnang (5.0% aa)	2.8 IBU	100 g
YEAST		
SafAle BE-256	80	Эg



ABV	Colour	Bitterness
8.5%	75 EBC	28 IBU

For more roasted/chocolate notes, you can add up to 5% of Chateau Chocolat.

#### Step 1: Mashing

Mash-in and follow the profile below: **pH:** 5.3 **Mix ratio:** 2.5 L/kg

Mash-in at 63°C Rest for 60min at 63°C Rise to 72°C at 1°C/min Rest for 20min at 72°C and do the lodine Test Rise to 78°C at 1°C/min Rest for 2min at 78°C to mash out

Once the mash is done, filter and sparge with water at  $78^{\circ}\mathrm{C}$ 

#### Step 2: Boiling

Boil for 90min. Hop addition 1: After 30 min add Hallertau Tradition. Hop addition 2: After 80 min add Tettnang. Whirlpool to remove the trub

Total evap	Batch size	OG	Efficiency
9.0%	100 L	17.5°P	80%

For further information & service please contact us at info@castlemalting.com

### Step 3: Fermentation and Maturation

Cool down the wort to 16°C and pitch the yeast. Ferment at 16°C for 2 days then rise to 21°C. Once the fermentation is done (FG reached and off-flavors removed – about 7 days), drop the temperature to 8°C and rest for 1 day, and then harvest the yeast. Drop the temperature to 2°C and rest for 7 days.

Attenuation	FG
85%	2.60°F

### Step 4: Cold Aging and Packaging

Cold age the beer at -1°C for 5 days, remove the residual yeast, and carbonate until **2.7 volumes of**  $CO_2$ . The beer is ready to package and drink. Enjoy!

\*For refermentation in the bottle, add brewing sugar and SafAle F-2.

### **Belgian Stout**

#### **Description**

This Belgian-style Stout has big roasted malt flavors. Complex experience with the chocolate aftertaste and coffee layered on top of the slightly tart dark fruits that Belgian yeasts can produce in spades. In short, it's delicious.

#### Serving

Glass: Tulip Glass Temperature: 4 - 8°C



#### Recipe for 100 L

MALT		
Château Pilsen 2RS	80%	18.3 kg
Château Cara Gold®	6%	1.4 kg
Château Chocolat	10%	2.4 kg
Château Black	2%	0.5 kg
Château Special Belgium®	1%	0.3 kg
HOPS		
Saaz (3.5% aa)	45	50 g
YEAST		
SafAle S-33	70	0 g

ABV	Colour	Bitterness
6.5%	100 EBC	25 IBU

#### BREWER'S TIP

To boost yeast aromas, you can pitch 0.8 g/L and ferment 2°C higher.

#### Step 1: Mashing

Mash-in and follow the profile below: **pH:** 5.3 **Mix ratio:** 2.7 L/kg

Mash-in at 63°C Rest for 45min at 63°C Rise to 72°C at 1°C/min Rest for 20min at 72°C and do the **Iodine Test** Rise to 78°C at 1°C/min Rest for 2min at 78°C to **mash out** 

Once the mash is done, filter and sparge with water at 78°C

#### Step 2: Boiling

Boil for 60min. Hop addition 1: After 10min add 220g of Saaz (20IBU). Hop Addition 2: After 50 min add 230g of Saaz (5IBU). Whirlpool to remove the trub **Total evap Batch size OG Efficiency** 

6,0% 100 L 14,7°P 85%

For further information & service please contact us at info@castlemalting.com

### Step 3: Fermentation and Maturation

Cool down the wort to 16°C and pitch the yeast. Ferment at 16°C for 2 days then rise to 20°C. Once the fermentation is done (FG reached and off-flavors removed – about 7 days), drop the temperature to 8°C and rest for 1 day, and then harvest the yeast. Drop the temperature to 2°C and rest for 7 days.

Attenuation	FG
80%	3.00°P

### Step 4: Cold Aging and Packaging

Cold age the beer at -1°C for 5 days, remove the residual yeast, and carbonate until **2.5 volumes** of  $CO_2$ . The beer is ready to package and drink. Enjoy!

\*For refermentation in the bottle, add brewing sugar and SafAle F-2.

TERO Cerveza Artesanal Montevideo, Uruguay

**2** 

ERT

TEROCERVEZA

## Whisky recipes

### Malt Whisky



#### Description

Whisky with amber color and slightly smoky hints. The taste is rich and complex with a well-rounded flavor, malty and slightly peaty. The finish is long, recalling oak and smoke.

#### Recipe for 100 L

MALT	
Château Whisky®	14 – 18 kg
Château Distilling® Malt	21 – 27 kg
YEAST	
SafSpirit M-1	70 g

#### Step 1: Mashing

Mash in 75 liters of water at 65°C Rest at 62°C for 80 minutes Rest at 72°C for 15 minutes

#### Step 2: Filtration

Separate the wort from the spent grain with water at 78°C

#### Step 3: Boiling

Duration: 10 minutes

Step 4: Cooling

23 - 24°C

Step 5: Fermentation

28 - 30°C

#### Step 6: Distillation

This recipe is provided by Castle Malting<sup>®</sup>. Please note that this recipe is just a guideline. Some modifications might be needed to meet different technological requirements, efficiency and yield ratios.

For further information & service please contact us at <u>info@castlemalting.com</u>

### Rye Whisky



#### Description

Featuring round, rich notes of tobacco, charred oak and butter scotch with a spicy rye kick and peppery heat, rye whisky is rounded out by the smoothness of maple and sweet cherry to provide a weighty and balanced, yet complex, flavor profile. It's solidly anchored in rye spiciness with a bit of apple and honey. Rye whisky gives both spiciness and fruity flavors like plum and marmalade.

#### Recipe for 100 L

MALT	
Château Whisky®	25 kg
Château Rye®	6 kg
YEAST	
SafSpirit M-1	70 g

#### Step 1: Mashing

Mash in 75 liters of water at 65°C Rest at 63°C for 75 minutes Rest at 72°C for 25 minutes

#### Step 2: Filtration

Separate the wort from the spent grain with water at 78°C

#### Step 3: Boiling

Duration: 10 minutes

#### Step 4: Cooling

22°C

#### Step 5: Fermentation

#### Step 6: Distillation

This recipe is provided by Castle Malting<sup>®</sup>. Please note that this recipe is just a guideline. Some modifications might be needed to meet different technological requirements, efficiency and yield ratios.

#### For further information & service please contact us at <u>info@castlemalting.com</u>

# The easiest way to order your favourite malt

Castle Malting<sup>®</sup> is happy to present the most complete application on brewing and malting available for Apple iOS and Android. With BrewMalt<sup>®</sup> you can learn everything about brewing and malting, as well as order all you need for brewing or distilling.

Select and order the finest brewing ingredients and other products via the BrewShop section. View all the documents related to your orders (malt analyses, invoices, certificates, full deliveries lists) in the Services section.

Through the new BrewWorld section you will be even closer to the brewing and malting industries by receiving the latest news, market prices and industry events information. Besides, you will become even more brew-conscious by getting access to beer recipes, brewing tips and calculators, brewing glossary, beer history etc.


We guarantee you the best customer experience in the industry. Enjoy!

### **Notes**

Available in 6 languages:











#### ð in 🖸 🗐 f

Rue de Mons 94, 7970 Beloeil, Belgium +32 87 662095 info@castlemalting.com www.castlemalting.com